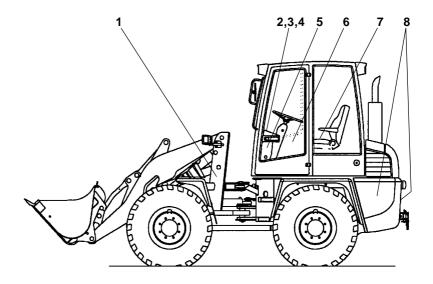
2 Signs

2.1 Warning and information signs



- 1 Loader type plate right-hand side of the loader (includes the identification number of the vehicle)
- 2 **CAUTION!** The hydraulic quick-change device must only be **locked** if an attachment has been mounted.
- 3 CAUTION! Steering only possible when engine is running!
- 4 **CAUTION!** Only switch the fast loader to the distribution gear drive stages "I" and "II" when the loader is standing still!
- 5 Moving loads on the forks is only permitted close to the ground!
- 6 Maintenance schedule
- 7 CAUTION! Use mineral oil DIN 51524-HVLP 46 ISO VG 46 VI > 180 (via the brake fluid reservoir to the right of the driver's seat)
- 8 Maximum speed

View on the fuse box:

10	9		8	_7		6
1	4	13	1	2	11	
5_	4		3	2		1

2.2 Fuses (4-13/17)

1	Traction drive	10,0 A
2	Turn indicator	7,5 A
3	Hydraulic	15,0 A
4	Heater	20,0 A
5	Rear window heater	20,0 A
6	High beams	15,0 A
7	Dimmed headlights	15,0 A
8	Tail light, left, parking light, left	5,0 A
9	Tail light, right, parking light, right	5,0 A
10	Hazard flasher	15,0 A
11	Window wiper/washer	20,0 A
12	Motor stopper	5,0 A
13	Working lights, brake light	30,0 A
14	Warning beacon (opt.), signal horn, plug sock interior lighting	et, 30,0 A
	•	

opt. = optional equipment

2.3 Symbols

Hand lever for working hydraulics (4-12/5)

Bucket arm

- 1 lower
- 2 raise
- 5 floating position (AL 85t/AL 100t/AL 100tionly)

Quick-change device

- 3 tilt up
- 4 dump

Bucket

- 3 tilt up
- 4 dump

Fork-lift attachment

- 3 tilt up forks
- 4 tip forks

Hand lever for auxiliary hydraulics (4-12/1)

Quick-change device

- 1 lock
- 2 unlock *
 - * only in conjunction with push-button (4-13/14)

Multi-purpose bucket

- 1 close
- 2 open

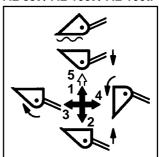
Hydraulic drive stages (4-12/7)

Hare symbol - fast Snail symbol - slow

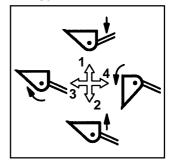
Travel direction (4-12/6)

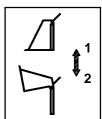
- forward
- 0
- backward

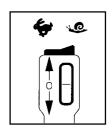
AL 85t / AL 100t / AL 100ti



AL 70e











Stay out of the unprotected articulation area



Open only when the engine is not running



Fuel tank



Hydraulic oil reservoir

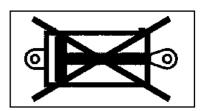


Lifting points for transportation by crane

Fixing eyes for towing and lashing



Ball block valve for working/auxiliary hydraulics closed



Before start-up, read and observe the operating instructions. Make sure that all other users have also read the safety instructions!

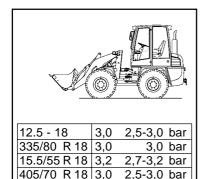


Heating

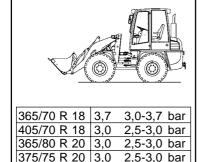


Stay out of the danger zone





Tire pressure AL 70e



3,0

3,0

405/70 R 20

14.5 - 20

2,5-3,0 bar

2,5-3,0 bar

Tire pressure
AL 85t / AL 100t / AL 100ti



Lettering "Low-noise construction machine"

Acoustic power level **AL 70e** Noise outside: 99 dB(A)

© Lwa 99

Acoustic pressure level **AL 70e** Noise in the driver's cabin: 81 dB(A)

© L_{pA} 81

Acoustic power level AL 85t Type "20 km/h"
Noise outside: 98 dB(A)

© Lwa 98

Acoustic pressure level AL 85t Type "20 km/h"
Noise outside: 79 dB(A)

© LpA 79

Acoustic power level **AL 85t Type "30 km/h"**Noise in the driver's cabin: 97 dB(A)

© Lwa 97

Acoustic pressure level **AL 85t Type "30 km/h"**Noise outside: 79 dB(A)

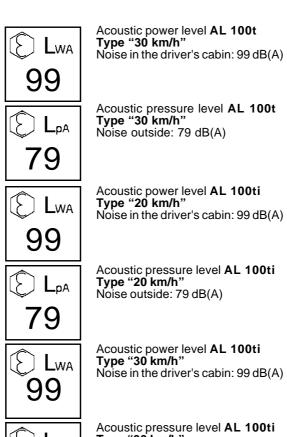
© L_{pA} 79

Acoustic power level AL 100t Type "20 km/h" Noise in the driver's cabin: 99 dB(A)

© Lwa 99

Acoustic pressure level **AL 100t Type "20 km/h"**Noise outside: 79 dB(A)





Acoustic pressure level **AL 100ti Type "30 km/h"** Noise outside: 79 dB(A)